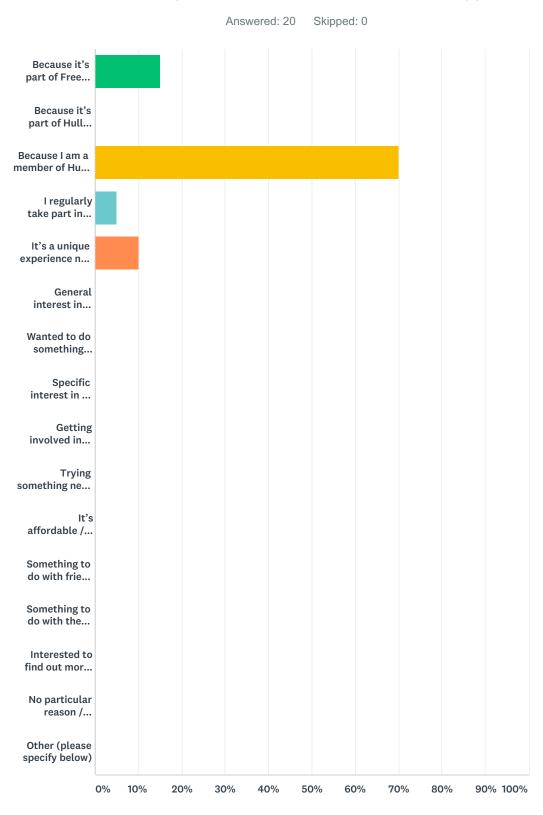
Q1 What was your main reason for taking part in The Baina Trampa Fritz Fallen?(Please select one answer only)

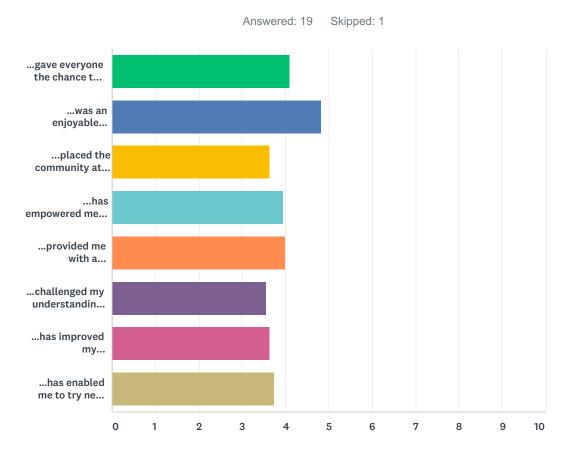


ANSWER CHOICES

RESPONSES

Because it's	part of Freedom Festival 2017	15.009	%	3
Because it's	part of Hull UK City of Culture 2017	0.00%		0
Because I ar	n a member of Hull Freedom Chorus	70.009	%	14
I regularly ta	ke part in Freedom Festival activities	5.00%		1
lt's a unique	experience not to be missed	10.009	%	2
General inte	rest in this type of event / activity	0.00%		0
Wanted to de	o something creative	0.00%		0
Specific inter	rest in La Collectif G Bistaki	0.00%		0
Getting invol	ved in what's happening	0.00%		0
Trying some	thing new or different	0.00%		0
It's affordabl	e / good value	0.00%		0
Something to	o do with friends / family	0.00%		0
Something to	o do with the kids	0.00%		0
Interested to	find out more about Hull	0.00%		0
No particular	reason / someone else's idea	0.00%		0
Other (pleas	e specify below)	0.00%		0
TOTAL				20
#			DATE	
#	PLEASE SPECIFY, OR PROVIDE FURTHER DETAILS BELOW:		DATE	
	There are no responses.			

Q2 How far would you disagree or agree with the following statements? (Please select one option only for each statement)'The Baina Trampa Fritz Fallen...

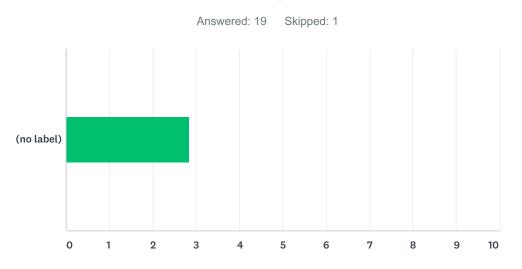


	STRONGLY DISAGREE	DISAGREE	NEITHER DISAGREE NOR AGREE	AGREE	STRONGLY AGREE	DON'T KNOW / CAN'T SAY	TOTAL	WEIGHTED AVERAGE
gave everyone the chance to share and celebrate together'	0.00% 0	0.00% 0	15.79% 3	52.63% 10	26.32% 5	5.26% 1	19	4.11
was an enjoyable experience'	0.00% 0	0.00% 0	0.00%	15.79% 3	84.21% 16	0.00% 0	19	4.84
placed the community at the centre'	0.00% 0	10.53% 2	26.32% 5	52.63% 10	10.53% 2	0.00% 0	19	3.63
has empowered me to take part in more arts and cultural heritage activities in future'	0.00% 0	0.00% 0	31.58% 6	42.11% 8	26.32% 5	0.00% 0	19	3.95
provided me with a different experience of the city'	0.00% 0	0.00% 0	26.32% 5	47.37% 9	26.32% 5	0.00% 0	19	4.00
challenged my understanding of art'	0.00% 0	10.53% 2	31.58% 6	42.11% 8	10.53% 2	5.26% 1	19	3.56

3/43

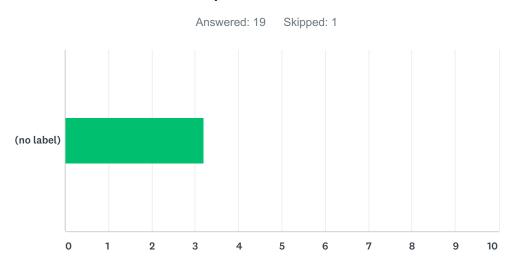
has improved my self- esteem/confidence'	0.00% 0	5.26% 1	42.11% 8	36.84% 7	15.79% 3	0.00% 0	19	3.63
has enabled me to try new genres or art forms for the first time'	0.00% 0	0.00% 0	42.11% 8	42.11% 8	15.79% 3	0.00% 0	19	3.74

Q3 How much happier did being involved in The Baina Trampa Fritz Fallen make you feel?



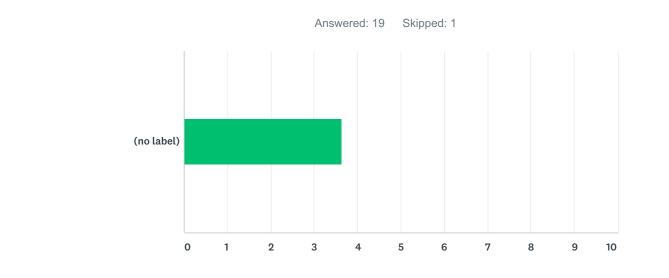
	LESS HAPPY	THE SAME	HAPPIER	TOTAL	WEIGHTED AVERAGE	
(no label)	0.00%	15.79%	84.21%			
	0	3	16	19		2.84

Q4 Please rate the following statement, in relation to your personal experience:"I felt like I was an integral part of / I belonged at The Baina Trampa Fritz Fallen"



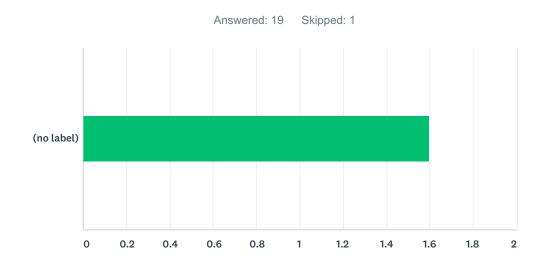
	NEVER	SOMETIMES	MOST OF THE TIME	ALWAYS	DON'T KNOW / CAN'T SAY	TOTAL	WEIGHTED AVERAGE	
(no label)	5.26% 1	5.26% 1	52.63% 10	36.84% 7	0.00% 0	19		3.21

Q5 How proud do you feel of your contribution to The Baina Trampa Fritz Fallen?



	NOT AT ALL PROUD	OCCASIONALLY PROUD	MOSTLY PROUD	VERY PROUD	TOTAL	WEIGHTED AVERAGE	
(no label)	0.00% 0	5.26% 1	26.32% 5	68.42% 13	19		3.63

Q6 Have your thoughts and feelings about your life/ future changed positively as a result of being involved in The Baina Trampa Fritz Fallen?



	NOT AT ALL	YES, A BIT	YES, A LOT	N/A	TOTAL	WEIGHTED AVERAGE	
(no label)	31.58%	47.37%	0.00%	21.05%			
	6	9	0	4	19		1.60

Q7 You stated that your thoughts and feelings towards your life / future have changed as a result of taking part in The Baina Trampa Fritz Fallen. Please can you provide a short description of how in the box below:

Answered: 9 Skipped: 11

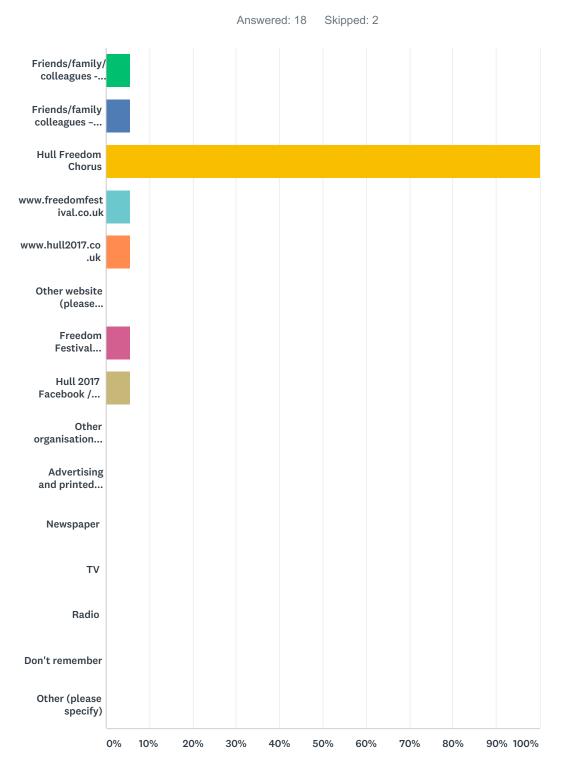
#	RESPONSES	DATE
1	When I do any group choral performance, it takes away any worries or problems I have a period of time. It puts me in a good place for a few days	10/29/2017 3:01 PM
2	I felt inspired.	10/22/2017 1:12 PM
3	Willing to try new things -bravermore confidence	10/21/2017 7:08 AM
4	the initial sign-up for the Freedom Chorus was for a small group to sing for the Bistaki project, to be selected by audition. Being involved in this project has given me more confidence in my singing abilities and in taking part in future activities outside my normal comfort zone.	10/16/2017 9:05 PM
5	Being open to new ideas and concepts even though O may not always understand what that concept may be	10/12/2017 5:32 PM
6	I believe taking part in such events are making me a much more confident person.	10/11/2017 10:22 PM
7	More confident about performing in public spaces.	10/11/2017 1:17 PM
8	a willingness to get involved with new things as my confidence has grown	10/11/2017 11:51 AM
9	Although i have performed with a few choirs this definitely pushed the boundaries of my comfort zone. Not a bad thing to do sometimes!	10/11/2017 11:00 AM

Q8 Please share any further comments you have about your experience or wider thoughts on The Baina Trampa Fritz Fallen below:

Answered: 9 Skipped: 11

#	RESPONSES	DATE
1	Good funny performance and proud to be part of it. Throughout our rehearsals they was around and giving good feedback, making us feel very welcome	10/29/2017 3:04 PM
2	I enjoyed the whole experience.	10/22/2017 1:13 PM
3	Different	10/21/2017 7:08 AM
4	Good fun	10/15/2017 9:41 AM
5	Absolutely surreal had no idea what it was about but really enjoyed the experience	10/12/2017 5:33 PM
6	Rehearsals and performances great fun.	10/12/2017 8:55 AM
7	Very welcoming and friendly group that seemed genuinely pleased that we were involved with their project.	10/11/2017 1:18 PM
8	when we could go to see them after our performance, I couldn't see very much - raised platforms would have helped here	10/11/2017 11:52 AM
9	It was fun to take part	10/11/2017 11:00 AM

Q9 How did you find out about the opportunity to take part in The Baina Trampa Fritz Fallen? (Please tick all that apply)

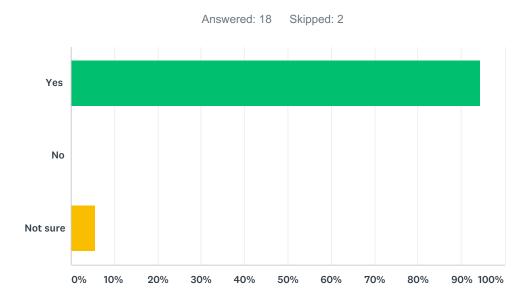


ANSWER CHOICES		
Friends/family/colleagues - told me in person	5.56%	1
Friends/family colleagues – via social media / email	5.56%	1

Hull Freedor	n Chorus	100.00%	18	
www.freedo	nfestival.co.uk	5.56%	1	
www.hull201	7.co.uk	5.56%	1	
Other websi	e (please specify)	0.00%	0	
Freedom Fe	stival Facebook / Twitter / Instagram / Youtube / e-newsletter	5.56%	1	
Hull 2017 Fa	cebook / Twitter / Instagram / Youtube / Flickr / e-newsletter	5.56%	1	
Other organ	Other organisation Facebook / Twitter / Instagram / YouTube / Flickr (please specify)			
Advertising a	and printed promotional material (e.g. brochure, leaflet, flyer, billboard, poster)	0.00%	0	
Newspaper		0.00%	0	
TV		0.00%	0	
Radio		0.00%	0	
Don't remen	ber	0.00%	0	
Other (pleas	e specify)	0.00%	0	
Total Respo	ndents: 18			
#	WHERE APPLICABLE, PLEASE SPECIFY OTHER ORGANISATION SOCIAL MEDIA / WEBSITE / OTHER PUBLICITY SOURCE	DATE		

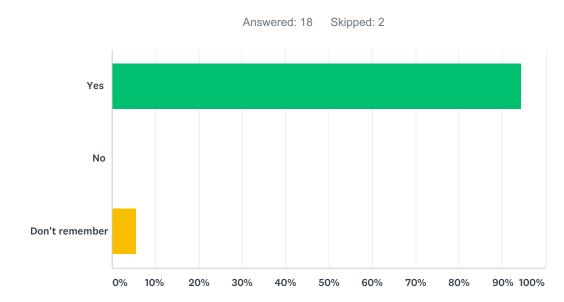
There are no responses.

Q10 Have you been to, or are you planning to attend or take part in other events and activities programmed for Hull UK City of Culture 2017?

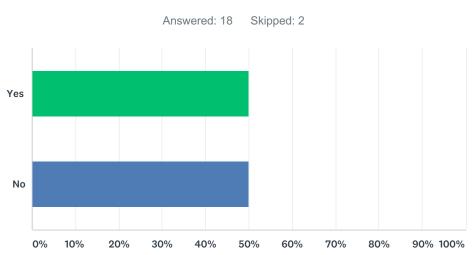


ANSWER CHOICES	RESPONSES	
Yes	94.44%	17
No	0.00%	0
Not sure	5.56%	1
TOTAL		18

Q11 In the last 12 months have you attended/taken part in an arts festival?



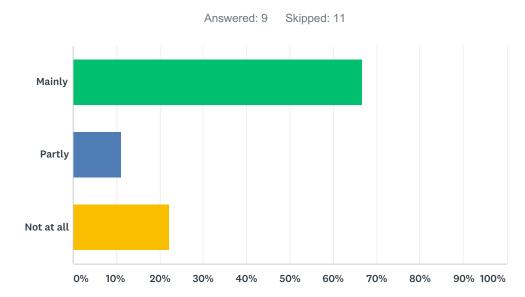
ANSWER CHOICES	RESPONSES	
Yes	94.44%	17
No	0.00%	0
Don't remember	5.56%	1
TOTAL		18



Q12 Do you live in Hull?

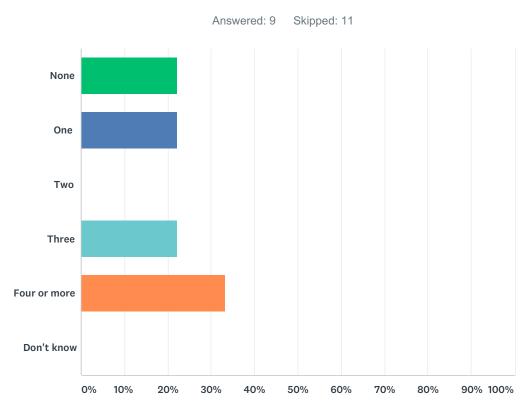
ANSWER CHOICES	RESPONSES	
Yes	50.00%	9
No	50.00%	9
TOTAL		18

Q13 Were your visits to Hull to take part in The Baina Trampa Fritz Fallen mainly, partly or not at all due to taking part in the project?



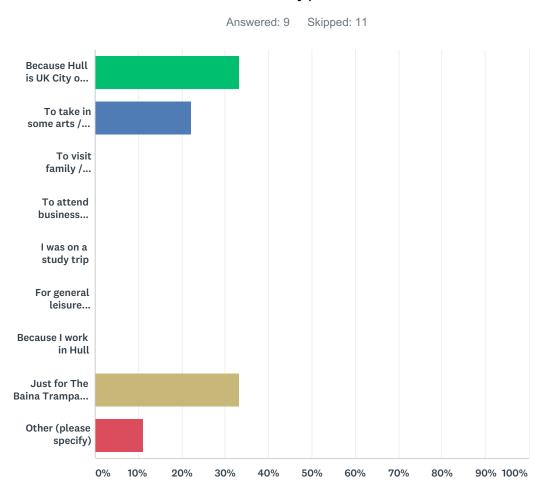
ANSWER CHOICES	RESPONSES	
Mainly	66.67%	6
Partly	11.11%	1
Not at all	22.22%	2
TOTAL		9

Q14 During your visits to Hull, to take part in The Baina Trampa Fritz Fallen, how many other arts and cultural events / activities did you attend or take part in? (Other arts and cultural events / activities might include a visit to an art gallery or museum, attending a show at City Hall, attending an arts related lecture at the University of Hull)



ANSWER CHOICES	RESPONSES	
None	22.22%	2
One	22.22%	2
Two	0.00%	0
Three	22.22%	2
Four or more	33.33%	3
Don't know	0.00%	0
TOTAL		9

Q15 When you came to take part in The Baina Trampa Fritz Fallen what was the main purpose of your coming to Hull?(Please select one answer only)



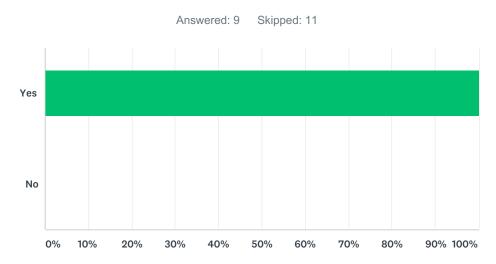
ANSWER CHOICES	RESPONSES	
Because Hull is UK City of Culture 2017	33.33%	3
To take in some arts / heritage / culture generally	22.22%	2
To visit family / friends	0.00%	0
To attend business meetings or a conference although I normally work outside Hull	0.00%	0
I was on a study trip	0.00%	0
For general leisure purposes – shopping and eating out	0.00%	0
Because I work in Hull	0.00%	0
Just for The Baina Trampa Fritz Fallen	33.33%	3
Other (please specify)	11.11%	1
TOTAL		9

OTHER (PLEASE SPECIFY)

DATE

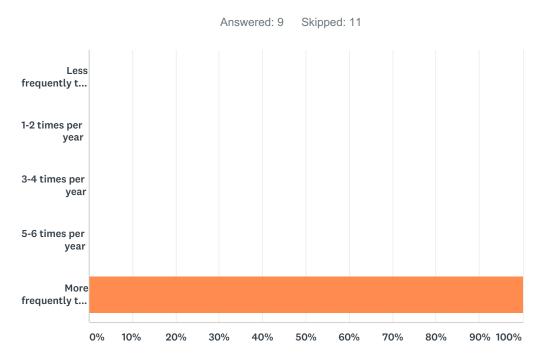
1

Q16 Had you been to Hull before taking part in The Baina Trampa Fritz Fallen?



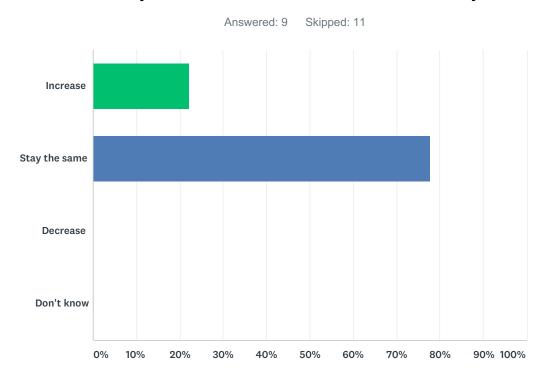
ANSWER CHOICES	RESPONSES	
Yes	100.00%	9
No	0.00%	0
TOTAL		9

Q17 On average, over the course of a year, how frequently do you visit Hull?



ANSWER CHOICES	RESPONSES	
Less frequently than once a year	0.00%	0
1-2 times per year	0.00%	0
3-4 times per year	0.00%	0
5-6 times per year	0.00%	0
More frequently than six times a year	100.00%	9
TOTAL		9

Q18 Based on your experience of Hull whilst taking part in The Baina Trampa Fritz Fallen, do you think the frequency of your visits to Hull over the course of a year will increase, decrease or stay the same?



ANSWER CHOICES	RESPONSES	
Increase	22.22%	2
Stay the same	77.78%	7
Decrease	0.00%	0
Don't know	0.00%	0
TOTAL		9

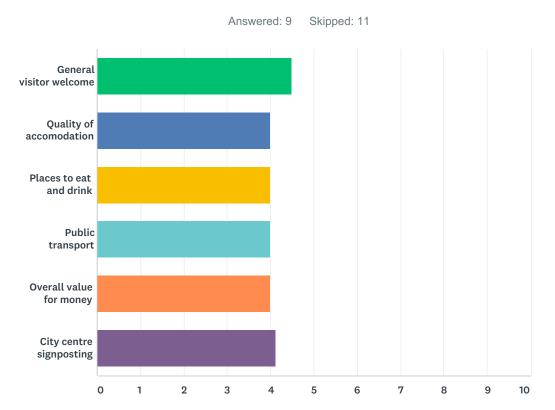
Q19 To what extent do you disagree or agree with the following statement?'I will visit Hull again in future'

Answered: 0 Skipped: 20

A No matching responses.

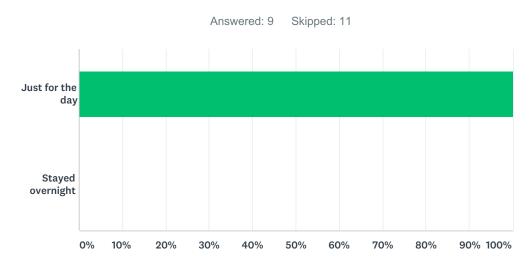
	STRONGLY DISAGREE	DISAGREE	NEITHER DISAGREE NOR AGREE	AGREE	STRONGLY AGREE	N/A OR DON'T KNOW	TOTAL	WEIGHTED AVERAGE
(no label)	0.00% 0	0.00% 0	0.00% 0	0.00% 0	0.00% 0	0.00% 0	0	0.00

Q20 As a visitor to Hull, how satisfied are you with the following? (If you have not experienced aspects of the visitor experience, please tick N/A)



	VERY DISSATISFIED	DISSATISFIED	NEITHER DISSATISFIED OR SATISFIED	SATISFIED	VERY SATISFIED	N/A	TOTAL	WEIGHTED AVERAGE
General visitor welcome	0.00% 0	0.00% 0	11.11% 1	22.22% 2	55.56% 5	11.11% 1	9	4.50
Quality of	0.00%	0.00%	0.00%	11.11%	0.00%	88.89%		
accomodation	0	0	0	1	0	8	9	4.00
Places to eat	0.00%	11.11%	11.11%	44.44%	33.33%	0.00%		
and drink	0	1	1	4	3	0	9	4.00
Public	0.00%	0.00%	22.22%	44.44%	22.22%	11.11%		
transport	0	0	2	4	2	1	9	4.00
Overall value	0.00%	0.00%	33.33%	33.33%	33.33%	0.00%		
for money	0	0	3	3	3	0	9	4.00
City centre	0.00%	0.00%	25.00%	37.50%	37.50%	0.00%		
signposting	0	0	2	3	3	0	8	4.13

Q21 Did you visit just for the day, or did you stay overnight when you took part in The Baina Trampa Fritz Fallen?



ANSWER CHOICES	RESPONSES	
Just for the day	100.00%	9
Stayed overnight	0.00%	0
TOTAL		9

Q22 During your visits to Hull, at the time you took part in The Baina Trampa Fritz Fallen, how many nights did you stay in the area and how many days?

Answered: 0 Skipped: 20

ANSWEI	ANSWER CHOICES RESPONSES		
Number	Number of nights: 0.00%		0
Number of days:		0.00%	0
#	NUMBER OF NIGHTS:	DATE	
	There are no responses.		
#	NUMBER OF DAYS:	DATE	
	There are no responses.		

Q23 Would you mind telling me us how much you spent personally on accommodation in Hull overall linked to taking part in The Baina Trampa Fritz Fallen? (please enter to the nearest £, or enter zero if applicable - if you don't know or prefer not to answer please leave the box blank)

Answered: 0 Skipped: 20

#	RESPONSES	DATE
	There are no responses.	

Q24 What type of accommodation did you stay in?(Please tick all that apply)

Answered: 0 Skipped: 20

▲ No matching responses.

Bed and Breakfast 0.00%	
	0
Guest House 0.00%	0
Hotel 0.00%	0
Self-catering 0.00%	0
With Friends / Family 0.00%	0
Static caravan 0.00%	0
Touring caravan 0.00%	0
Camping 0.00%	0
Airbnb 0.00%	0
Other (please specify) 0.00%	0
Total Respondents: 0	

#	OTHER (PLEASE SPECIFY)	DATE
	There are no responses.	

Q25 How much do you estimate you spent on you and others with you on the following in Hull when visiting Hull to take part in The Baina Trampa Fritz Fallen? (please enter to the nearest £, or enter zero as applicable if you don't know or prefer not to answer please leave the box blank)

Answered: 10 Skipped: 10

ANSWER CHOICES	RESPONSES	
Hull 2017 merchandise	40.00%	4
Food and drink	90.00%	9
Shopping	40.00%	4
Travel and transport (including parking)	100.00%	10
Other 'attractions'	20.00%	2
'Spending money' for children	20.00%	2
Other	20.00%	2

#	HULL 2017 MERCHANDISE	DATE
1	0	10/29/2017 3:10 PM
2	0	10/21/2017 7:11 AM
3	0	10/11/2017 7:53 PM
4	0	10/11/2017 11:53 AM
#	FOOD AND DRINK	DATE
1	10	10/29/2017 3:10 PM
2	£15	10/22/2017 1:16 PM
3	10	10/21/2017 7:11 AM
4	£25	10/15/2017 9:44 AM
5	£10	10/12/2017 5:36 PM
6	£4.00	10/11/2017 10:27 PM
7	40	10/11/2017 7:53 PM
8	10	10/11/2017 1:21 PM
9	3	10/11/2017 11:53 AM
#	SHOPPING	DATE
1	0	10/21/2017 7:11 AM
2	125	10/13/2017 9:39 AM
3	0	10/11/2017 7:53 PM
4	0	10/11/2017 11:53 AM
#	TRAVEL AND TRANSPORT (INCLUDING PARKING)	DATE
1	8	10/29/2017 3:10 PM
2	£5	10/22/2017 1:16 PM
3	5	10/21/2017 7:11 AM

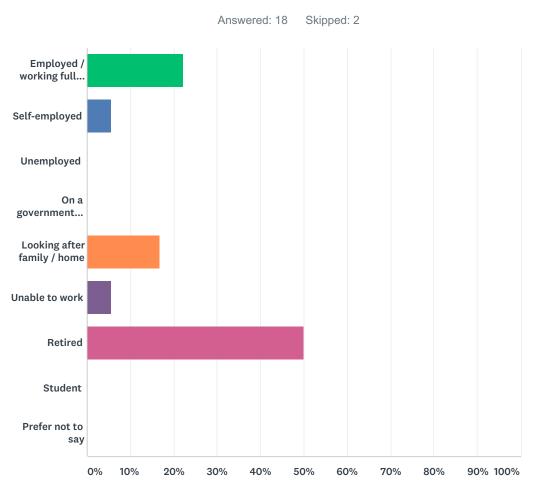
4	£4	10/15/2017 9:44 AM
5	10	10/13/2017 9:39 AM
6	£5.20	10/12/2017 5:36 PM
7	£6.00	10/11/2017 10:27 PM
8	5	10/11/2017 7:53 PM
9	20	10/11/2017 1:21 PM
10	3:20	10/11/2017 11:53 AM
#	OTHER 'ATTRACTIONS'	DATE
1	0	10/21/2017 7:11 AM
2	0	10/11/2017 11:53 AM
#	'SPENDING MONEY' FOR CHILDREN	DATE
1	0	10/21/2017 7:11 AM
2	0	10/11/2017 11:53 AM
#	OTHER	DATE
1	0	10/21/2017 7:11 AM
2	0	10/11/2017 11:53 AM

Q26 What is your post code? (if you live outside the UK, please enter country of residence) (This will be used for evaluation purposes only, to map audiences for our project)

Answered: 18 Skipped: 2

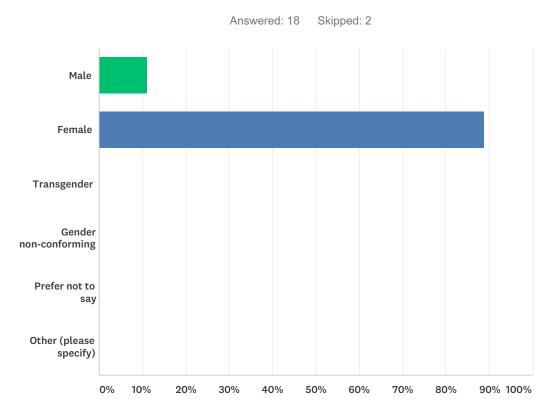
#	RESPONSES	DATE
1	HU19 2NT	10/29/2017 3:11 PM
2	Hu13	10/22/2017 1:17 PM
3	HU13 0RR	10/22/2017 12:34 PM
4	Hu11 4NI	10/21/2017 7:11 AM
5	HU10 7AB	10/16/2017 9:08 PM
6	HU7 3HS	10/15/2017 9:45 AM
7	HU10	10/13/2017 3:37 PM
8	HU16 4NL	10/13/2017 9:39 AM
9	Hu120hj	10/12/2017 5:37 PM
10	HU5 3JZ	10/12/2017 8:58 AM
11	Hu11 5Sz	10/11/2017 10:28 PM
12	Hu14 3ds	10/11/2017 7:54 PM
13	HU5 2DU	10/11/2017 1:22 PM
14	hu143ly	10/11/2017 12:28 PM
15	Hu55th	10/11/2017 12:14 PM
16	HU6 7JP	10/11/2017 11:54 AM
17	HU18 1QE	10/11/2017 11:05 AM
18	HU15 1SD	10/11/2017 10:28 AM

Q27 Which of the following best describes your employment status? (Please select one answer only)



ANSWER CHOICES	RESPONSES	
Employed / working full or part time	22.22%	4
Self-employed	5.56%	1
Unemployed	0.00%	0
On a government scheme for employment training	0.00%	0
Looking after family / home	16.67%	3
Unable to work	5.56%	1
Retired	50.00%	9
Student	0.00%	0
Prefer not to say	0.00%	0
TOTAL		18

Q28 How do you define your gender?(Please select one answer only)



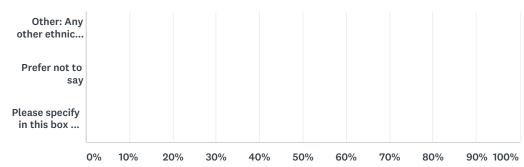
ANSWER C	HOICES	RESPONSES	
Male		11.11%	2
Female		88.89%	16
Transgender		0.00%	0
Gender non-	conforming	0.00%	0
Prefer not to	say	0.00%	0
Other (please	e specify)	0.00%	0
TOTAL			18
#	OTHER (PLEASE SPECIFY)	DATE	E

There are no responses.

33 / 43

Q29 How would you describe your ethnic background?(Please select one answer only)



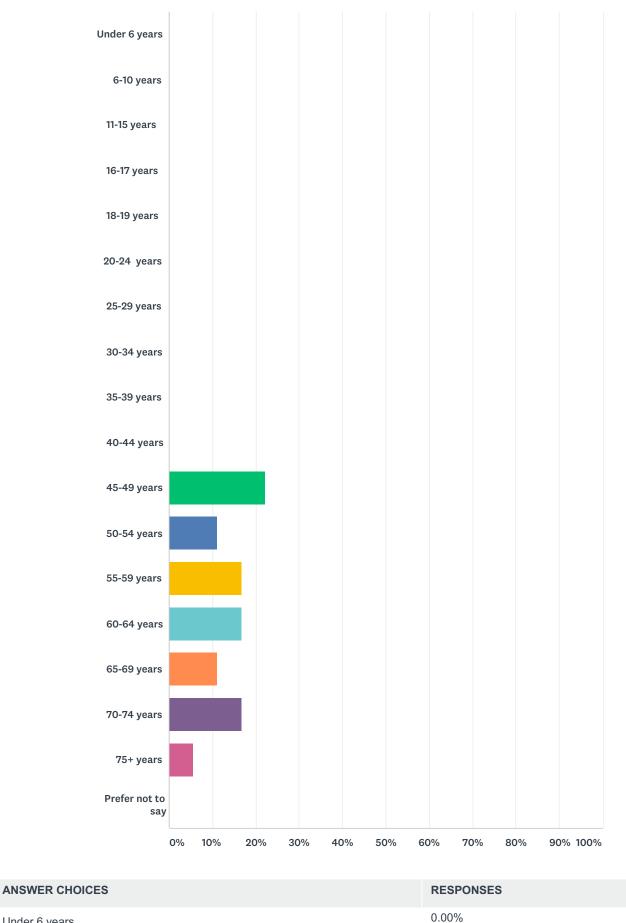


ANSWER CH	IOICES		RESPONS	SES
White: Englis	h/Welsh/Scottish/Northern Irish/British		88.89%	16
White: Irish			5.56%	1
White: Gypsy	or Irish Traveller		0.00%	0
White: Polish			0.00%	0
White: Any of	her white background (write in box below if you wish)		5.56%	1
Mixed/multipl	e ethnic groups: White and Black Caribbean		0.00%	0
Mixed/multipl	e ethnic groups: White and Black African		0.00%	0
Mixed/multipl	e ethnic groups: White and Asian		0.00%	0
Mixed/multipl	e ethnic groups: Any other Mixed/multiple ethnic background (write in box below if you wish)		0.00%	0
Asian/Asian E	British: Bangladeshi		0.00%	0
Asian/Asian E	British: Indian		0.00%	0
Asian/Asian E	British: Pakistani		0.00%	0
Asian/Asian E	British: Chinese		0.00%	0
Asian/Asian E	British: Any other Asian background (write in box below if you wish)		0.00%	0
Black/African	/Caribbean/Black British: African		0.00%	0
Black/African	/Caribbean/Black British: Caribbean		0.00%	0
Black/African	/Caribbean/Black British: Any other Black/African/Caribbean background (write in box below if you wis	h)	0.00%	0
Other: Arab			0.00%	0
Other: Any ot	her ethnic background (write in box below if you wish)		0.00%	0
Prefer not to	say		0.00%	0
Please specif	y in this box if you wish:		0.00%	0
TOTAL				18
		D.4.75		
#	PLEASE SPECIFY IN THIS BOX IF YOU WISH:	DATE		

There are no responses.

Q30 Which of the following age groups do you fall into?(Please select one answer only)

Answered: 18 Skipped: 2



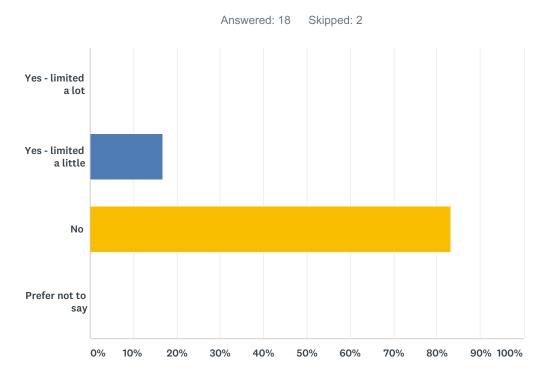
Under 6 years

37 / 43

0

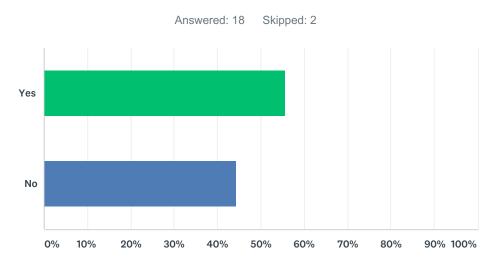
6-10 years	0.00%	0
11-15 years	0.00%	0
16-17 years	0.00%	0
18-19 years	0.00%	0
20-24 years	0.00%	0
25-29 years	0.00%	0
30-34 years	0.00%	0
35-39 years	0.00%	0
40-44 years	0.00%	0
45-49 years	22.22%	4
50-54 years	11.11%	2
55-59 years	16.67%	3
60-64 years	16.67%	3
65-69 years	11.11%	2
70-74 years	16.67%	3
75+ years	5.56%	1
Prefer not to say	0.00%	0
TOTAL		18

Q31 Are your day-to-day activities limited because of a health problem or disability which has lasted, or is expected to last, at least 12 months?



ANSWER CHOICES	RESPONSES	
Yes - limited a lot	0.00%	0
Yes - limited a little	16.67%	3
No	83.33%	15
Prefer not to say	0.00%	0
TOTAL		18

Q32 Would you be happy for Freedom Festival, Hull 2017, the University of Hull or their official evaluators to contact you to take part in future research?



ANSWER CHOICES	RESPONSES	
Yes	55.56%	10
No	44.44%	8
TOTAL		18

Q33 Name:

Answered: 10 Skipped: 10

#	RESPONSES	DATE
1	Paul Ashworth	10/29/2017 3:13 PM
2	Kath Carter	10/16/2017 9:09 PM
3	Evelyn Platt	10/15/2017 9:46 AM
4	Sue Moody	10/13/2017 9:40 AM
5	Lesley	10/11/2017 10:29 PM
6	John	10/11/2017 7:55 PM
7	Sarah Newton	10/11/2017 1:22 PM
8	anna bennett	10/11/2017 12:28 PM
9	elizabeth holt	10/11/2017 11:54 AM
10	Carol Kyle	10/11/2017 11:06 AM

Q34 Email address:

Answered: 10 Skipped: 10

#	RESPONSES	DATE
1	paulhalfpint@googlemail.com	10/29/2017 3:13 PM
2	Kc@dwckjc.karoo.co.uk	10/16/2017 9:09 PM
3	al@alplatt.karoo.co.uk	10/15/2017 9:46 AM
4	suemoody@suemoody.karoo.co.uk	10/13/2017 9:40 AM
5	les1969@live.co.uk	10/11/2017 10:29 PM
6	jshinson@hotmail.co.uk	10/11/2017 7:55 PM
7	altekuh@gmail.com	10/11/2017 1:22 PM
8	anna.bennett@hey.nhs.uk	10/11/2017 12:28 PM
9	elizabethholt@yahoo.co.uk	10/11/2017 11:54 AM
10	kylecarol780@gmail.com	10/11/2017 11:06 AM

Q35 Telephone number:

Answered: 7 Skipped: 13

#	RESPONSES	DATE
1	01964 613470	10/29/2017 3:13 PM
2	01482 658207	10/16/2017 9:09 PM
3	01482877812	10/15/2017 9:46 AM
4	01482 876435	10/13/2017 9:40 AM
5	07837922500	10/11/2017 7:55 PM
6	01482851108	10/11/2017 11:54 AM
7	01964536693	10/11/2017 11:06 AM